Latin KS3

Starter

Prepositions are words placed in front of nouns. They create phrases which provide more detail about the action happening in a sentence. They can tell you:

• location e.g. in, on

e.g. to, from, into, out of

a state or circumstance e.g. with, without

How many can you think of in English?

Today

Wednesday 2nd November

LO: to recognise prepositions



to use them with accusative nouns

•

All Latin prepositions require the noun to be in a particular case. Many prepositions take a noun in the accusative case. Five examples are:

ad to, towards

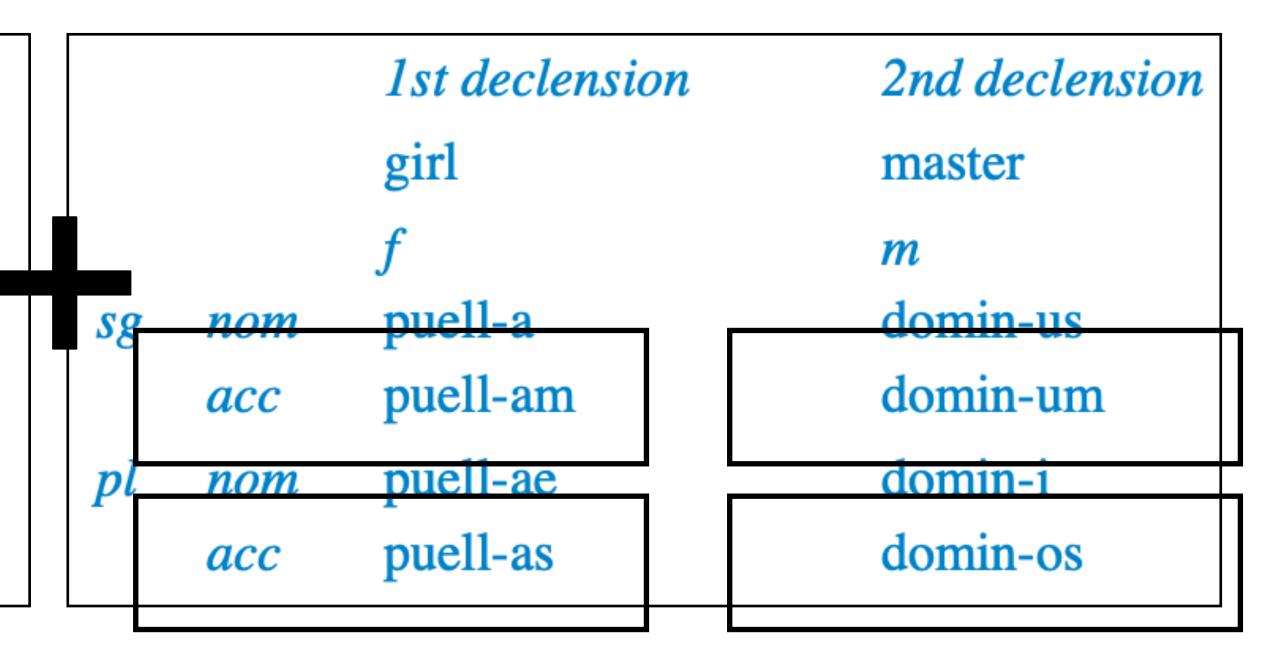
circum around

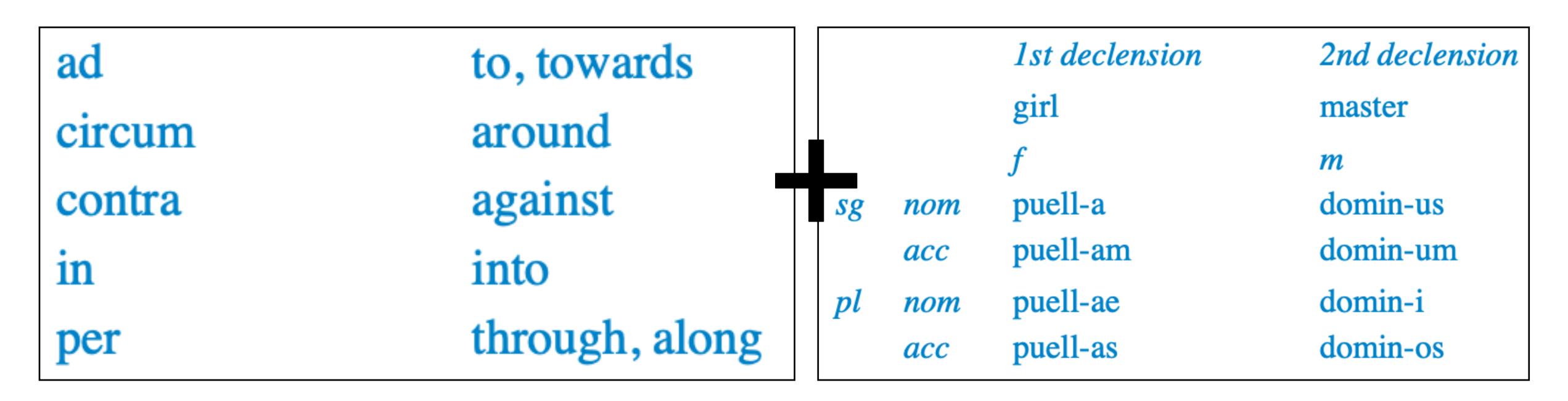
contra against

in into


per through, along

ad to, towards
circum around
contra against
in into
per through, along





Highlight the accusative endings



Highlight the accusative endings

e.g. servi ad insulam navigant.

The slaves sail to the island.

puella per villam ambulat.

The girl walks through the house.

Highlight the preposition in one colour

Highlight the accusative noun in a different colour

Exercise 1.24

Translate into English:

- 1. per hortos ambulamus.
- 2. servi contra dominos semper pugnant.
- 3. amicus epistulam in villam portat.
- 4. ad insulas nunc navigamus.
- 5. nuntii circum insulam navigant.

Exercise 1.25



Translate into Latin:

- 1. The slave-women carry the money towards the house.
- 2. The girl is walking into the garden.
- 3. We do not fight against the gods.
- 4. I always sail around the islands.



5. The messenger and the master walk through the house.